Sensor® XP



12, 15 and 18 inch Upright Vacuums

Often imitated, Never duplicated.





- » Powerful, 1.6 hp vacuum motor pulls more dirt from the carpet.
- » Standard high efficiency filtration traps 99.6% at 0.3 microns for improved indoor air quality.
- » Optional HEPA Filter System available.
- » Ultra-light handle weight increases operator comfort and productivity.
- » On-board tools and extension wand make Sensor XP the perfect detail cleaning machine.
- » Automatic height adjustment maximizes cleaning efficiency.
- » Electronic system protects the machine for longer life.
- » Available in 12, 15 and 18 inch cleaning widths to handle any need productively.



Five reasons why you should be using the Sensor XP

1 Light, Quiet and Easy to Use

Sensor XP provides effortless vacuuming:

- » Light handle weight—only 1.5 pounds.
- » Electronic control alerts the operator when bag is full or brush is jammed.
- » Brush automatically adjusts for any carpet or hard floor surface.
- » Brush-assisted movement.
- » Flat-to-floor hinge for cleaning under furniture.
- » Extension hose for hard-to-reach areas.
- » Quiet operation.



Sensor XP's unique design simplifies machine maintenance:

- » Lights indicate when to change bag or if brush is jammed.
- » Brush belt compartment is sealed from grit, assuring years of use without belt replacement.
- » Brush releases with the push of a button for quick changing.
- » Removable handle for easy electrical cord service.



Sensor XP's durable construction and special safeguards provide dependable, high-efficiency vacuuming:

- » Automatic brush adjustment maximizes cleaning efficiency.
- » Automatic system also prevents premature brush, bearing and motor wear.
- » More powerful 1.6 hp, two-stage vacuum motor for superior dirt pick up.
- » Sensor XP shuts off if warning lights are ignored for longer machine life.
- » Backed by Windsor's extensive parts and technical service support.

4 Increased Productivity

A Complete Vacuuming System in One Machine Sensor XP increases productivity for many cleaning applications:

- » On-board hose for above-the-floor cleaning.
- » Extension wand with easy-grip handle to vacuum in hard-to-reach areas.
- » Crevice tool and upholstery brush stored on back of machine.



Unlike most vacuums that throw dust back into the air, Sensor XP discharges only clean air:

- » Standard three-step filtration system traps 99.6% at 0.3 microns.
- » Optional HEPA filtration system traps 99.97% at 0.3 microns.
- » High filtration systems trap harmful particles and allergens.



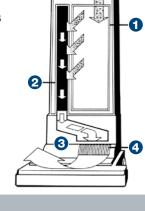


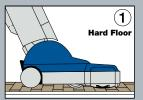


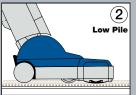


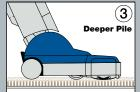
Sensor XP's 0.3 micron filtration system increases performance and improves indoor air quality.

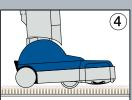
- 1. Triple-lined bag filters out dust and dirt.
- 2. Off-set Air Quality MicroFilter™ provides increased vacuuming performance. HEPA filter kit available (part #5827W/8.628-485.0).
- 3. Final exhaust filter catches motor exhaust particles.
- 4. Precision-engineered body parts prevent seam air leaks.











 2 & 3 » Sensor XP automatically sets the brush height to the best cleaning position for the pile.

4 » In the upright storage position, Sensor KP's adjustment wheel lifts the brush completely off the floor.



Technical Specifications

| | SRXP12 | SRXP15 | SRXP18 |
|---|---|------------------------------------|-----------------------------------|
| Model Number.: | 1.012-024.0 | 1.012-027.0 | 1.012-030.0 |
| Vacuum Motor: | High performance, two-stage, 1.6 hp (1200 watts), 90" (228 cm) waterlift, 105 cfm (50 l/s) airflow | Same | Same |
| Housing: | Injection molded, high-impact ABS plastic | Same | Same |
| Brush Drive: | Non-slip toothed belt, enclosed, electronic safety clutch and speed control | Same | Same |
| Brush Speed: | 5400 brush contacts per minute, 2700 rpm | Same | Same |
| Brush Servo Motor: | Automatically sets brush height, electronic sensor | Same | Same |
| Dust Bag: | Triple layer bag with 323 in ³ (5.3 l), enclosed, top-loading | Same | Same |
| Filtration: | 99.6% at 0.3 microns, 76 in ² (490 cm ²) filtration area Optional HEPA filter, 99.97% at 0.3 microns | Same | Same |
| Wheels: | 2.5" (6.4 cm) dia. rubberized | Same | Same |
| Cable: | 40' (12 m) 18/3 SJT, double insulated | Same | Same |
| Electrical: | Operates on 120V, 60 cycle 230V, 50 Hz models available in some markets | Same | Same |
| Agency Approval: | UL Listed to U.S. and Canadian Safety Standards | Same | Same |
| Working Width: | 12" (31 cm) | 15" (38 cm) | 18" (46 cm) |
| Height: | 46" (117 cm) | Same | Same |
| Handle Weight: | 1.5 lbs (0.7 kg) | Same | Same |
| Weight With Cable: Without Cable: | 18 lbs (8.2 kg) 16 lbs (7.2 kg) | 18 lbs (8.2 kg) 16 lbs (7.2 kg) | 19 lbs (8.6 kg) 17 lbs (7.7 kg |
| Shipping Weight: | 20 lbs (9.2 kg) | 20 lbs (9.4 kg) | 21 lbs (9.7 kg) |
| Sound Level: | 69 dBA at operation | Same | Same |
| Tools: | On-board crevice and upholstery tools, optional dusting brush and clip (part #1094 and part #5352WS) available | Same | Same |
| Approvals: | CRI Indoor Air Quality Testing Program | Same | Same |
| Warranty: | Lifetime on belts, 5 years on bag housing, 2 years on motor and chassis. See full warranty for details. | Same | Same |
| Patents: | 5028245, 4955106, 5056175 | Same | Same |

Specifications are subject to change without notice.

Performance Features



Sensor XP's low profile, flat-to-floor hinge design makes it easy to clean under beds and other furniture.



Sensor's door will not close if bag is missing, and machine will not run if either bag or filter is not in place. This added safety feature prevents machine damage.



No-tools brush removal is simple and quick.



15 inch and 18 inch models for productivity in larger areas.



Sensor XP comes with a crevice and upholstery tool stored on the back of the machine.

Windsor Innovations Protect:











Environment

Target Markets:

- Hospitality
- Education
- Office Buildings
- Casinos
- Cruise Ships
- Healthcare